

User Guide

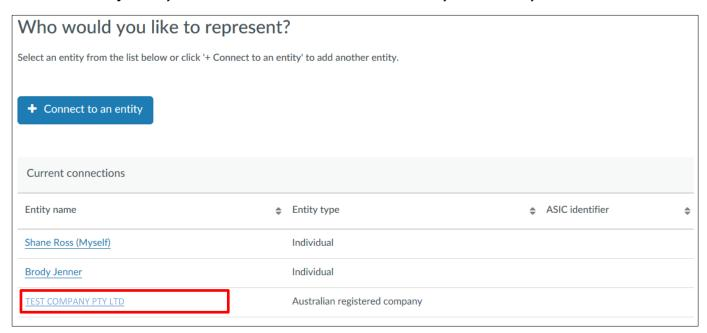
ASIC Regulatory Portal How to change Access levels

Version 1.0

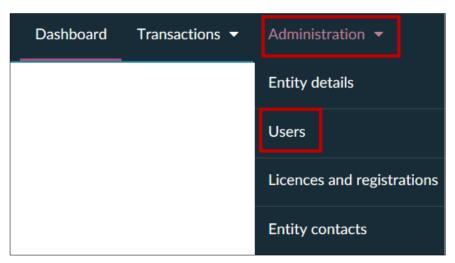


How to change a user's access level

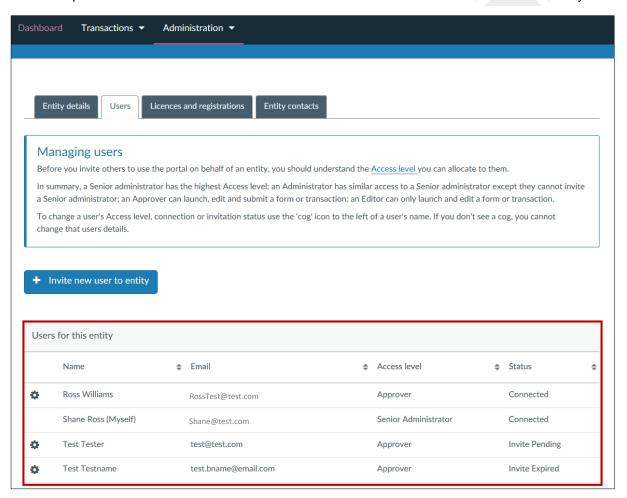
- 1. Log in to the ASIC Regulatory Portal https://regulatoryportal.asic.gov.au/
- 2. Click on the entity name you want to administer users for. This will take you to the entity dashboard.



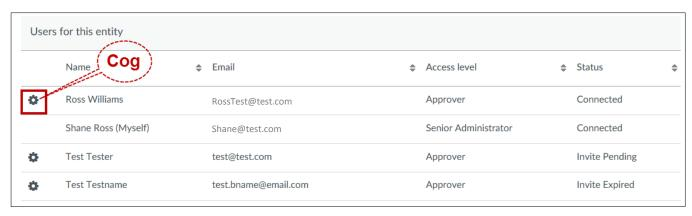
3. Click on **Administration** in the top navigation bar and select **Users** from the drop-down menu.



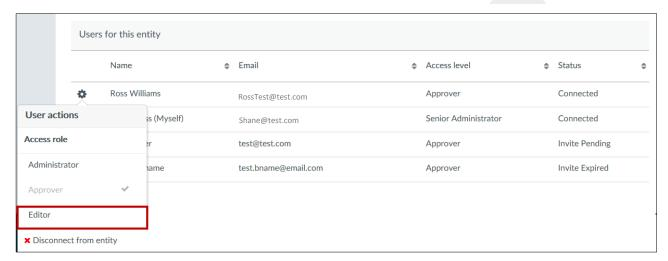
4. This will open the Users tab and show a list of connected and disconnected users for the entity.



5. Click on the edit cog to the left of the user's name whose Access level you want to change.



6. Select the new Access level you want to assign.



7. Tick the conformation message and click **Confirm**.



