

User guide

Registered Agent Portal

How to change company details - ultimate holding company



How to change company details - ultimate holding company

- You will need to sign in to your online account before you begin.
- You must submit this form within 28 days of:
 - the change to ultimate holding company (proprietary companies)
 - the date of issue of the Company Statement, or change to the ultimate holding company (public companies).

The screens and data pictured in this guide are examples only. Actual screens can have minor differences in text and layout.



Start transaction

1. Once logged in, select **Start new form** in the left hand menu.

The screens and data pictured in this guide are examples only. Actual screens can have minor differences in text and layout.

		A SIC Australian Securities & Investments Commission			Forms manager Registered agent	
THE REAL PROPERTY.	Aus					
Start new form Forms in progress (6) Forms submitted View company details	Agent CITIZEN, JOHN Agent No. 12345 Contact EXAMPLE COMPANY PTY LTD ACN 000 000 000 Email 12345678					
	Inbox					
Charges Reports Lodgement History	Date	Form	ACN	Company Name		
Transaction Listing Outstanding Debits	11/08/2011 16:03	Transaction Listing Report				
	05/06/2011 03:43	RC05 - Confirmation notice	000 570 114	TEST COMPANY A PTY LTD		
Profile Change password Update contact details Update ABN for Auskey user	05/06/2011 03:41	RC05 - Confirmation notice	007 560 581	TEST COMPANY B PTY LTD		
	05/06/2011 03:41	RC05 - Confirmation notice	551 789 872	TEST COMPANY C PTY LTD		
	25/05/2011 18:54	RC05 - Confirmation notice	551 789 907	TEST COMPANY D PTY LTD		
	25/05/2011 18:29	RC05 - Confirmation notice	551 789 970	TEST COMPANY E PTY LTD		
	23/05/2011 16:25	RC05 - Confirmation notice	000 405 845	TEST COMPANY F PTY LTD		
Finish Logoff	03/05/2011 14:06	RC05 - Change of company name certificate	000 570 114	TEST COMPANY G PTY LTD		
	30/04/2011 12:37	RC08 - Charge Certificate	550 585 183	TEST COMPANY H PTY LTD		
Help Ask a question How this works Technical FAQ Lodgement Responsibilities User Guides	30/04/2011 11:43	RC08 - Charge Certificate	000 687 230	TEST COMPANY LPTY LTD		
	30/04/2011 11:31	RC05 - Change of company name certificate	550 471 219	TEST COMPANY J PTY LTD		
	21/04/2011 18:01	RC05 - Confirmation notice	551 790 688	TEST COMPANY K PTY LTD		
	14/04/2011 18:05	RC05 - Confirmation notice	551 789 907	TEST COMPANY L PTY LTD	- F	
	12/04/2011 18:02	RC05 - Confirmation notice	551 789 907	TEST COMPANY M PTY LTD		
	24/03/2011 11:38	RC05 - Company Statement	000 687 230	TEST COMPANY N PTY LTD	F	
Links Search ASIC Search ABR	Show all documents				Hide Documents	
	A print file will then	n the Inbox nat has been sent to you, click on the form code be loaded into a new browser window in Adobe sion 5 or higher to print this form. ASIC Home Privacy Stater	PDF format.		e toolbar. You must have	

How to change company details - ultimate holding company

© Australian Securities and Investments Commission October 2014



Select form type

1. From the list of available forms. select 484.

The screens and data pictured in this guide are

ASIC Forms manager Australian Securities & Investments Commission Registered agent Inbox (11) Agent CITIZEN, JOHN Agent No. 12345 Start new form Contact John CITIZEN Forms in progress (6) Email john.citizen@example.com Forms submitted View company details Start a new form Description Form Charges Reports Change to Company Details V2 484 Lodgement History Use this form to notify ASIC of: Transaction Listing Outstanding Debits Change of address Profile Appoint or cease company officeholder . Change of name - officeholders or members Change password · Change to members' register Update contact details Change to share structure Update ABN for Auskey . Change of details - ultimate holding company user Change to special purpose company status Finish 205A Notification of resolution - change of company name Logoff 361 Registered Agent ceasing to act 362 370 Appointment or cessation of registered agent Help Resignation of Officeholder V3 Ask a question 410B Change of company name reservation How this works 410F Extension of name reservation Technical FAQ Statement in relation to Company solvency V2 485 Lodgement 492 Request for correction Responsibilities 5100A Registration of a managed investment scheme User Guides 6010 Voluntary Deregistration of a Company Supplementary Document V4 902 Links Supplementary Document V5 Search ASIC **RA61** Review Date Report Search ABR **RA67** Company Debt Report Request for Company Details RA71 **Financial Statements** Form Description Copy of financial statements and reports 388 Amendment of previously lodged financial statements and reports **Product Disclosure Statements** Description Form PDS in-use notice FS89 Notice of change in a PDS Notice that a product in a PDS has ceased to be available ASIC Home | Privacy Statement | Conditions of use | Feedback Copyright 2003-2014 Australian Securities & Investments Commission.

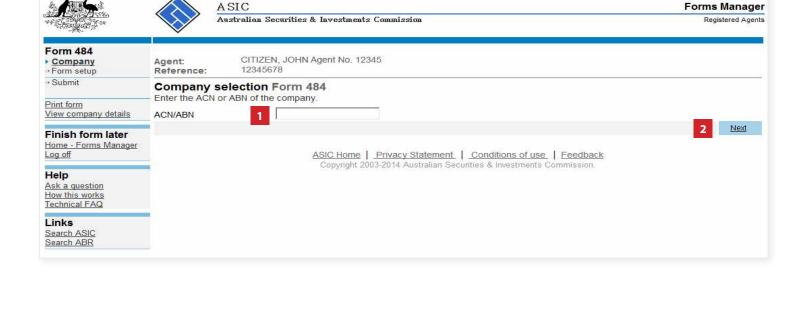
examples only. Actual screens can have minor differences in text and layout.



Forms Manager

Enter ACN/ABN

- 1. Enter the ACN/ABN.
- 2. Select **Next** to continue.





Confirm company details

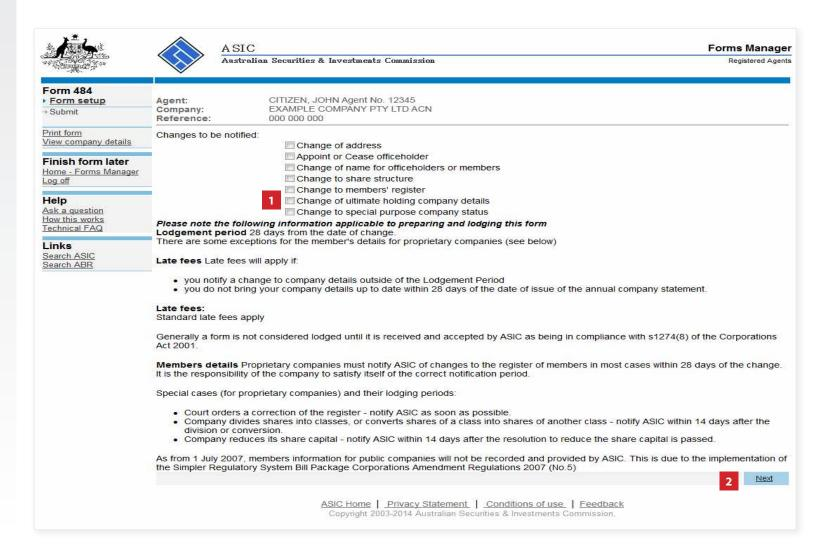
- 1. **Review** the company details.
- 2. Select **Yes** to confirm.
- 3. Select **Next** to continue.

ASIC Forms Manager Australian Securities & Investments Commission Registered Agents Form 484 Form setup CITIZEN, JOHN Agent No. 12345 Agent: Company: EXAMPLE COMPANY PTY LTD ACN 000 000 000 - Submit Reference: 12345678 Print form Company confirmation Form 484 View company details **EXAMPLE COMPANY PTY LTD** ACN 000 000 000 Finish form later Is this the correct company? Home - Forms Manager Log off Yes No Next Help Ask a question ASIC Home | Privacy Statement | Conditions of use | Feedback Copyright 2003-2014 Australian Securities & Investments Commission. How this works Technical FAQ Links Search ASIC Search ABR



Select change to be notified

- 1. Select Change of ultimate holding company details.
- 2. Select Next to continue.





Forms Manager

Registered Agents

Next

Add ultimate holding company

- 1. Enter the ultimate holding company ABN, ACN or ARBN.
- 2. Enter the ultimate holding company name.
- 3. Enter the Date of change.
- 4. Select **Next** to continue.

CITIZEN, JOHN Agent No. 12345 EXAMPLE COMPANY PTY LTD ACN 000 000 000 ✓ Form setup Agent: → Ultimate holding co. Company: 12345678 Add ultimate holding Reference: co. Add ultimate holding company Form 484 → Submit Complete ultimate holding company details Print form ABN or ACN or ARBN View company details 2 Finish form later Country of incorporation Australia Home - Forms Manager Date of change: (DD-MM-YYYY) 3 Log off Cancel Help Ask a question ASIC Home | Privacy Statement | Conditions of use | Feedback How this works Copyright 2003-2014 Australian Securities & Investments Commission. Technical FAQ Links Search ASIC Search ABR

Australian Securities & Investments Commission

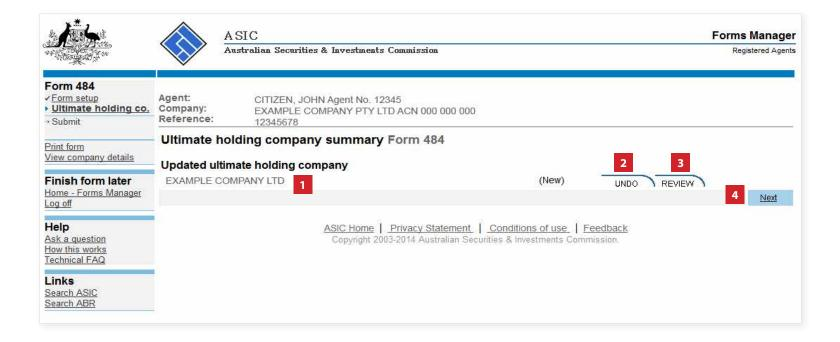
ASIC

Form 484



Review ultimate holding company details

- 1. Review the **ultimate holding company** details.
- Select **Undo** to remove the changes, or
- Select Review to edit the changes (this will take you to the previous screen - add ultimate holding company), or
- Select Next to confirm the ultimate holding company details are correct and continue.

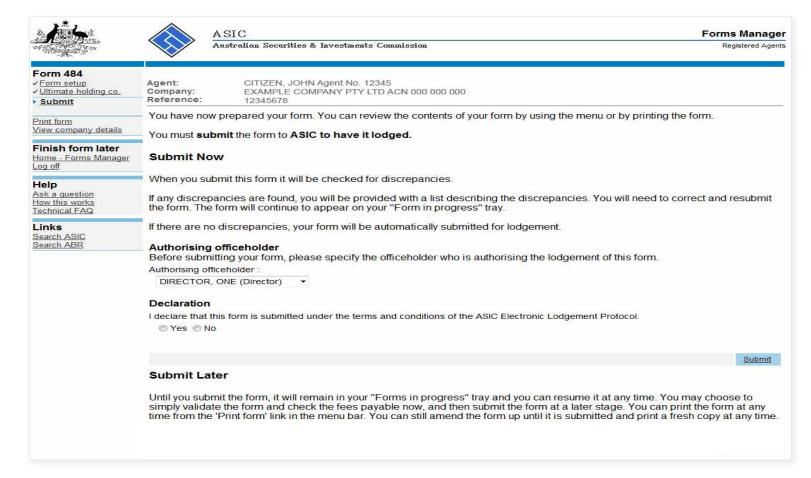




Make the declaration

- Select the company's authorising officeholder from the drop-down list.
- Select Yes to complete the declaration when you are satisfied the document is being lodged within the terms and conditions of ASIC's Electronic Lodgement Protocol.
- Select **Submit** to lodge the form with ASIC.

The screens and data pictured in this guide are examples only. Actual screens can have minor differences in text and layout.



Notes:

- The lodgement process is not instantaneous it may take some time to transmit and validate.
- If the form validates and is accepted by ASIC, it will appear in Forms Submitted.
- If the form does not validate, it will appear in the **Forms in Progress.** You must select the form to display the validation errors, in order to correct it.



Confirmation of form submission

This screen confirms your document was submitted to ASIC.

1. Select **Next** to continue.

Note:

Occasionally, the system may present an additional form submission screen at this point. If this is the case, continue to select **Next** to finalise this transaction.

ASIC Forms Manager Australian Securities & Investments Commission Registered Agents Form 484 CITIZEN, JOHN Agent No. 12345 Confirmation Agent: EXAMPLE COMPANY PTY LTD ACN 000 000 000 Company: Reference: 12345678 Print form Confirmation of Form Submission Finish form later Home - Forms Manager Log off Your document was submitted for validation to ASIC on 22/05/2014 at 15:47:05. Help Ask a question How this works Technical FAQ Links Search ASIC ASIC Home | Privacy Statement | Conditions of use | Feedback Search ABR Copyright 2003 Australian Securities & Investments Commission.